## Product data sheet Characteristics

# ATS22D88Q

soft starter-ATS22-control 220V-power 230V(22kW)/400...440V(45kW)





#### Main

Range of product Altistart 22  Product or component type Soft starter  Product destination Asynchronous motors  Product specific application Pumps and fans  Component name ATS22  Network number of phases 3 phases  [Us] rated supply voltage 230440 V - 1510 %  Motor power kW 22 kW 230 V 45 kW 400 V 45 kW 440 V  Factory setting current 81 A  Power dissipation in W 66 W for standard applications  Utilisation category AC-53A  Type of start Start with torque control (current limited to 3.5 ln)  IcL starter rating 88 A connection in the motor supply line for standard applications  IP degree of protection IP20	Mani		
Product destination Asynchronous motors  Product specific application Pumps and fans  Component name ATS22  Network number of phases 3 phases  [Us] rated supply voltage 230440 V - 1510 %  Motor power kW 22 kW 230 V 45 kW 400 V 45 kW 440 V  Factory setting current 81 A  Power dissipation in W 66 W for standard applications  Utilisation category AC-53A  Type of start Starter rating 88 A connection in the motor supply line for standard applications	Range of product	Altistart 22	
Product specific application Pumps and fans  Component name ATS22  Network number of phases 3 phases  [Us] rated supply voltage 230440 V - 1510 %  Motor power kW 22 kW 230 V 45 kW 400 V 45 kW 440 V  Factory setting current 81 A  Power dissipation in W 66 W for standard applications  Utilisation category AC-53A  Type of start Start with torque control (current limited to 3.5 In)  IcL starter rating 88 A connection in the motor supply line for standard applications	Product or component type	Soft starter	
Component name ATS22  Network number of phases 3 phases  [Us] rated supply voltage 230440 V - 1510 %  Motor power kW 22 kW 230 V 45 kW 400 V 45 kW 440 V  Factory setting current 81 A  Power dissipation in W 66 W for standard applications  Utilisation category AC-53A  Type of start Start with torque control (current limited to 3.5 In)  IcL starter rating 88 A connection in the motor supply line for standard applications	Product destination	Asynchronous motors	
Network number of phases 3 phases  [Us] rated supply voltage 230440 V - 1510 %  Motor power kW 22 kW 230 V 45 kW 400 V 45 kW 440 V  Factory setting current 81 A  Power dissipation in W 66 W for standard applications  Utilisation category AC-53A  Type of start Start with torque control (current limited to 3.5 ln)  IcL starter rating 88 A connection in the motor supply line for standard applications	Product specific application	Pumps and fans	
[Us] rated supply voltage 230440 V - 1510 %  Motor power kW 22 kW 230 V 45 kW 400 V 45 kW 440 V  Factory setting current 81 A  Power dissipation in W 66 W for standard applications  Utilisation category AC-53A  Type of start Start with torque control (current limited to 3.5 ln)  IcL starter rating 88 A connection in the motor supply line for standard applications	Component name	ATS22	
Motor power kW  22 kW 230 V 45 kW 400 V 45 kW 440 V  Factory setting current  81 A  Power dissipation in W  66 W for standard applications  Utilisation category  AC-53A  Type of start  Start with torque control (current limited to 3.5 ln)  IcL starter rating  88 A connection in the motor supply line for standard applications	Network number of phases	3 phases	<u></u>
45 kW 400 V 45 kW 440 V  Factory setting current 81 A  Power dissipation in W 66 W for standard applications  Utilisation category AC-53A  Type of start Start with torque control (current limited to 3.5 ln)  IcL starter rating 88 A connection in the motor supply line for standard applications	[Us] rated supply voltage	230440 V - 1510 %	
Power dissipation in W 66 W for standard applications  Utilisation category AC-53A  Type of start Start with torque control (current limited to 3.5 ln)  IcL starter rating 88 A connection in the motor supply line for standard applications	Motor power kW	45 kW 400 V	ning cuttain
Utilisation category AC-53A  Type of start Start with torque control (current limited to 3.5 ln)  IcL starter rating 88 A connection in the motor supply line for standard applications	Factory setting current	81 A	
Type of start Start with torque control (current limited to 3.5 In)  IcL starter rating 88 A connection in the motor supply line for standard applications	Power dissipation in W	66 W for standard applications	ع در
IcL starter rating 88 A connection in the motor supply line for standard applications	Utilisation category	AC-53A	9
	Type of start	Start with torque control (current limited to 3.5 ln)	
IP degree of protection IP20	IcL starter rating	88 A connection in the motor supply line for standard applications	+
	IP degree of protection	IP20	<u> </u>

#### Complementary

Assembly style	With heat sink	
Function available	Internal bypass	
Supply voltage limits	195484 V	
Supply frequency	5060 Hz - 1010 %	-
Network frequency	4566 Hz	
Device connection	In the motor supply line To the motor delta terminals	
[Uc] control circuit voltage	230 V -1510 % 50/60 Hz	
Control circuit consumption	20 W	ı
Discrete output number	2	

Discrete output type	Relay outputs R1 230 V running, alarm, trip, stopped, not stopped, starting, ready C/O Relay outputs R2 230 V running, alarm, trip, stopped, not stopped, starting, ready C/O				
Minimum switching current	100 mA 12 V DC relay outputs				
Maximum switching current	5 A 250 V AC resistive 1 relay outputs 5 A 30 V DC resistive 1 relay outputs 2 A 250 V AC inductive 0.4 20 ms relay outputs 2 A 30 V DC inductive 7 ms relay outputs				
Discrete input number	3				
Discrete input type	Logic LI1, LI2, LI3 5 mA 4.3 kOhm				
Discrete input voltage	24 V <= 30 V				
Discrete input logic	Positive logic LI1, LI2, LI3 < 5 V and <= 2 mA > 11 V >= 5 mA				
Output current	0.41 lcl adjustable				
PTC probe input	750 Ohm				
Communication port protocol	Modbus				
Connector type	1 RJ45				
Communication data link	Serial				
Physical interface	RS485 multidrop				
Transmission rate	4800, 9600 or 19200 bps				
Installed device	31				
Protection type	Phase failure line Thermal protection starter Thermal protection motor				
Marking	CE				
Type of cooling	Forced convection				
Operating position	Vertical +/- 10 degree				
Height	295 mm				
Width	145 mm				
Depth	207 mm				
Product weight	12 kg				
Power range	1525 kW at 200240 V 3 phases 3050 kW at 380440 V 3 phases				
Motor starter type	Soft starter				

## Environment

Electromagnetic compatibility	Conducted and radiated emissions level A IEC 60947-4-2 Damped oscillating waves level 3 IEC 61000-4-12 Electrostatic discharge level 3 IEC 61000-4-2 Immunity to electrical transients level 4 IEC 61000-4-4 Immunity to radiated radio-electrical interference level 3 IEC 61000-4-3 Voltage/Current impulse level 3 IEC 61000-4-5	
Standards	EN/IEC 60947-4-2	
Product certifications	GOST C-Tick CCC CSA UL	
Vibration resistance	1.5 mm 213 Hz EN/IEC 60068-2-6 1 gn 13200 Hz EN/IEC 60068-2-6	
Shock resistance	15 gn 11 ms EN/IEC 60068-2-27	
Noise level	45 dB	-
Pollution degree	Level 2 IEC 60664-1	-
Relative humidity	<= 95 % without condensation or dripping water EN/IEC 60068-2-3	-
Ambient air temperature for operation	-1040 °C without derating > 40< 60 °C with current derating 2.2 % per °C	
Ambient air temperature for storage	-2570 °C	
Operating altitude	<= 1000 m without derating > 1000< 2000 m with current derating of 2.2 % per additional 100 m	

#### Offer Sustainability

Sustainable offer status	Green Premium product				
RoHS (date code: YYWW)	Compliant - since 0938 - Schneider Electric declaration of conformity				
	Schneider Electric declaration of conformity				
REACh	Reference not containing SVHC above the threshold				
	Reference not containing SVHC above the threshold				
Product environmental profile	Available				
	Product environmental				
Product end of life instructions	Available				
	☑End of life manual				

#### Contractual warranty

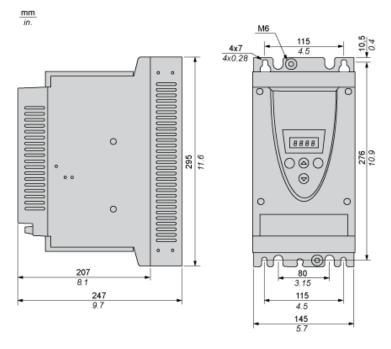
Warranty period	18 months

# Product data sheet Dimensions Drawings

# ATS22D88Q

#### Frame Size B

#### Dimensions



#### **Precautions**

#### Standards

The Altistart 22 soft starter is compliant with pollution Degree 2 as defined in NEMA ICS1-1 or IEC 60664-1.

For environment pollution degree 3, install the Altistart 22 soft starter inside a cabinet type 12 or IP54.

#### **DANGER**

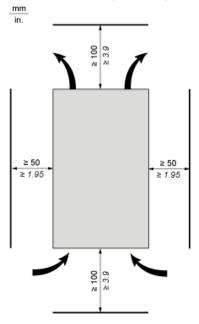
HAZARD OF ELECTRIC SHOCK, EXPLOSION, OR ARC FLASH

ATS22 soft starters are open devices and must be mounted in a suitable enclosure.

Failure to follow these instructions will result in death or serious injury.

#### Air Circulation

Leave sufficient free space to help the air required for cooling purposes to circulate from the bottom to the top of the unit.



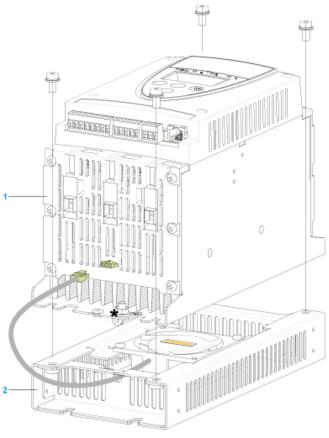
#### Overheating

To avoid the soft starter to overheat, respect the following recommendations:

- Mount the Altistart 22 Soft Starter within ± 10° of vertical.
- Do not locate the Altistart 22 Soft Starter near heat radiating elements.
- Electrical current through the Altistart 22 Soft Starter will result in heat losses that must be dissipated into the ambient air immediately surrounding the soft
- If several soft starters are installed in a control panel, arrange them in a row. Do not stack soft starters. Heat generated from the bottom soft starter can as

## Mounting

## Connection Between the Fan and the Altistart 22 Soft Starter



- 1 Altistart 22 Soft Starter
- 2 Fan

# ATS22D88Q

# Wall mounted or Floor-standing Enclosure with IP 23 Degree of protection

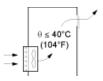
#### Introduction

To help proper air circulation in the soft starter, grilles and forced ventilation can be installed.

#### Ventilation Grilles

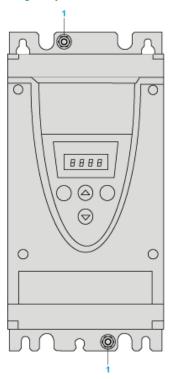


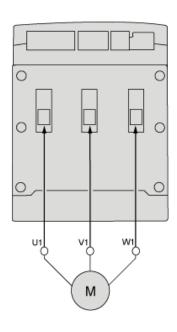
#### Forced Ventilation Unit



#### **Power Terminal**

## Cage Style





1 Ground connection

#### Power connections, minimum and maximum wiring capabilities, tightening torque

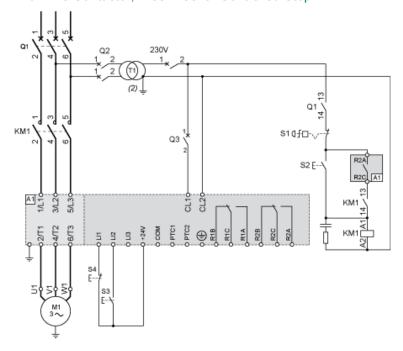
			IEC cable	UL cable
Power supply and output to motor	Size/gauge	min	4 mm (a)	10 AWG (a)
max	50 mm	1/0 AWG		
Tightening torque	min	8 N.m	70 lb.in	
max	8 N.m	70 lb.in		•
Strip length		15 mm	0.6 in.	

#### Power connections, minimum required wiring section

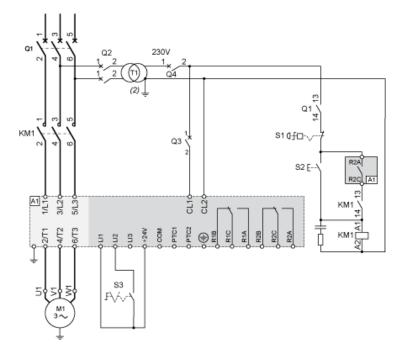
IEC cable	UL cable
mm² (Cu 70°C/158°F) (1)	AWG (Cu 75°C/167°F) (1)
35	2

## 230 Vac control, logic Inputs (LI) 24 Vdc, 3-wire control

## With Line Contactor, Freewheel or Controlled Stop



## 230 Vac control, logic Inputs (LI) 24 Vdc, 2-wire control,freewheel stop

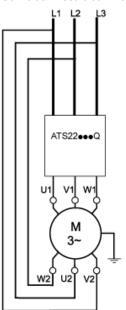


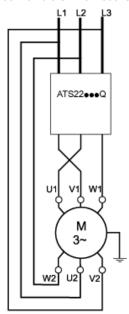
#### Connection in the motor delta winding in series with each winding

#### Wiring

ATS22 soft starters connected to motors with the delta connections can be inserted in series in the motor windings.

The following wiring requieres particular attention. It is documented in the Altistart 22 Soft start - soft stop unit user manual. Please contact Schneider Electric commercial organisation for further informations.





#### Example

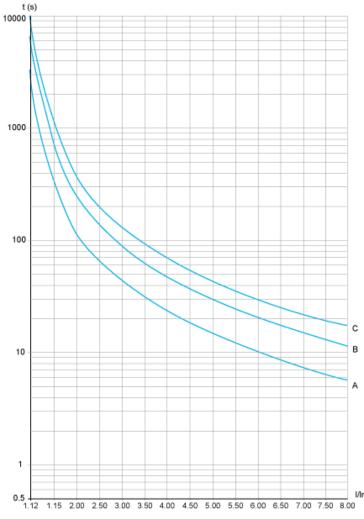
A 400 V - 110 kW motor with a line current of 195 A (nominal current for the delta connection). The current in each winding is equal to 195/1.5 or 130 A. The rating is determined by selecting the soft starter with a permanent nominal current (ICL) just above this current.

# Product data sheet Performance Curves

# ATS22D88Q

#### Motor Thermal Protection - Cold Curves

#### Curves



A Class 10 B Class 20

C Class 30

#### Trip time for a Standard Application (Class 10)

3.5 ln 32 s

#### Trip time for a Severe Application (Class 20)

3.5 ln

63 s

## Trip time for a Severe Application (Class 30)

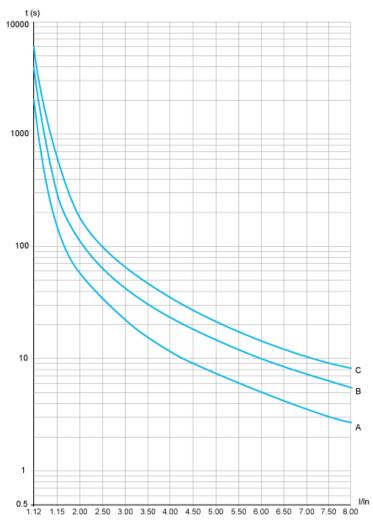
3.5 ln	
95 s	

# Product data sheet Performance Curves

# ATS22D88Q

#### Motor Thermal Protection - Warm Curves

#### Curves



A Class 10

B Class 20 C Class 30

#### Trip time for a Standard Application (Class 10)

3.5 ln 16 s

#### Trip time for a Severe Application (Class 20)

3.5 ln

32 s

Trip time for a Severe Application (Class 30)

3.5 ln	
48 s	

## ATS22D88Q

## Our Proposal: Circuit Breaker + Contactor + Soft Starter for Motor Power 45 kW and 400 VAC

Motor Power (kW)	Icu (kA)	Breaker	Contactor (*)	Motor Starter
45	36			
		LV429740	LC1D115P7	ATS22D88Q

Non contractual pictures.

(\*) You can select the contactor proposed or variants. Please consider examples hereafter or follow the link to the complete offer.

45	LC1D115	B7	E7	F7	FE7	M7	P7	V7	Complete Offer
Motor Power	Coil voltage VAC - 50/60 Hz	24	48	110	115	220	230	400	Other

Motor Power	Coil voltage	24	48	Other	
kW	VDC - U 0.751.25 Uc				
45	LC1D115	BD	ED	Complete Offer	

(\*\*) You can select the breaker proposed or variants. Please consider examples hereafter or follow the link to the complete offer.

Motor Power	Icu (k	Breaker with capacity level	Icu (k	Breaker with capacity level	Icu (k	Breaker with capacity level	Other
kW	F	F	Н	Н	N	N	
45	36	LV429740	70	LV429760	50	LV429750	Complete Offer